Name

Another Look

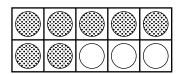
Ways to Make 10

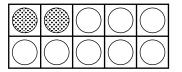
You can show a way to make 10 on your



Here's one way to make 10.

Here's another way.





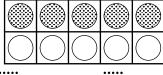
 $\underline{}$ and $\underline{}$ is $\underline{}$ 10.

2 and 8 is 10.

Color to show ways to make 10. Record the ways.

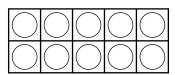
and is 10.

2.



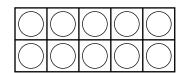
____ and ____ is **10**.

3.



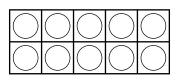
 $\underline{\hspace{1cm}}$ and $\underline{\hspace{1cm}}$ is 10.

4.



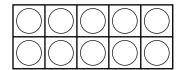
 $_{---}$ and $_{---}$ is 10.

5.



 $\underline{}$ and $\underline{}$ is 10.

6.



 $_{---}$ and $_{---}$ is 10.

Notes for Home Your child colored circles on a ten-frame to show different ways to make 10. *Home Activity:* Ask your child to use different coins or checkers to show a few number combinations that make ten.